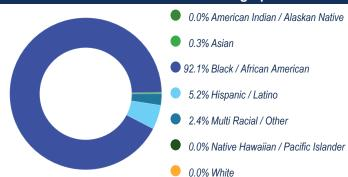


### RUDOLPH **BLANKENBURG** SCHOOL

### 2021-22 SCHOOL PROGRESS REPORT ON **EDUCATION AND EQUITY**

School Code | 1490 Sector | District Network | Acceleration Principal Name I Mrs Sheena Wilson Address I 4600 W Girard Ave Phone | 215-400-7280 Website | blankenburg.philasd.org/ Report Type | K-8 School Grades in Report | K-8 Admissions Category | Neighborhood Turnaround Model I Acceleration Receives HS Report I No Oct 1 Enrollment I 329

#### **Student Enrollment and Demographics**



390

Total Number of Students Served for 10+ Davs Over the Year

1.5%

% English Learners

24.3%

% Students with IEPs

86.6%

% Economically Disadvantaged

#### **Student Attendance**

20.0%

% Students Attending at Least 95% of Instructional Days

43.3%

% Students Attending at Least 90% of Instructional Days

### Level 5

**Score Level** 

### **Performance**

At or Above Target in 0 out of 8 Eligible Metrics 0.0 %

### **Improvement**

Insufficient Data for Score

#### **Goal Performance (All Students)**

**GOAL 1 | PSSA ELA % of Students Proficient** or Advanced (Grades 3-8)

Score: 13.1 %

-29.4 pts from 2021-2022 target

**NOT MEETING** 

no data prior year

**GOAL 2 | PSSA ELA % of Students Proficient** or Advanced (Grade 3)

Score: 13.8 %

-25.5 pts from 2021-2022 target

**NOT MEETING** 

no data prior year

**GOAL 3 | PSSA Math % of Students Proficient** or Advanced (Grades 3-8)

**Score: 3.4 %** 

-25.3 pts from 2021-2022 target

**NOT MEETING** 

no data prior year

Meeting Target Not Meeting Target American Indian / Alaskan Native

Insufficient Data for Score

**Performance** 

Insufficient Data for Score

**Improvement** 

Level

#### **Asian**

Insufficient Data for Score

Insufficient Data for Score

#### Black / African American

**Insufficient Data** for Score

**Insufficient Data** for Score

#### **Hispanic / Latino**

**Insufficient Data** for Score

**Insufficient Data** for Score

#### Multi Racial / Other

**Insufficient Data** for Score

**Insufficient Data** for Score

#### **Native Hawaiian / Pacific Islander**

**Insufficient Data** for Score

**Insufficient Data** for Score

#### White

**Insufficient Data** for Score

**Insufficient Data** for Score

#### **English Learners**

**Insufficient Data** for Score

**Insufficient Data** for Score

#### Students with IEPs

**Insufficient Data** for Score

**Insufficient Data** for Score

#### **Economically Disadvantaged**

**Insufficient Data** for Score

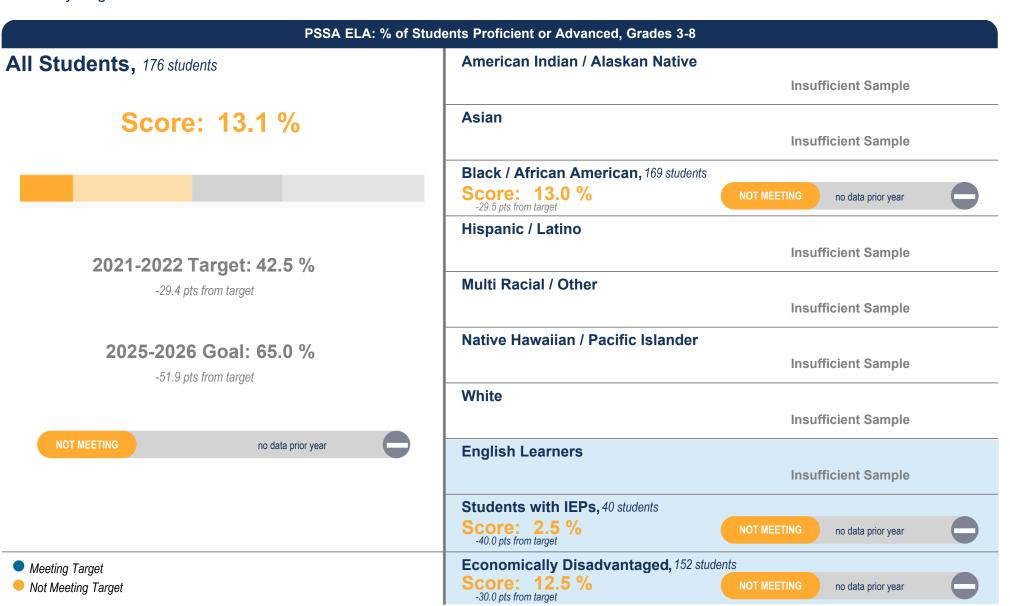
**Insufficient Data** for Score

### Reading/ELA: Every Student Reads On or Above Grade Level

**Goal 1 - Reading Grades 3-8** 

School Code | 1490 School Name | Rudolph Blankenburg School

**Goal 1:** The percentage of students in grades 3-8 who are proficient on the state ELA assessment will grow from 35.7% in August 2019 to 65.0% by August 2026

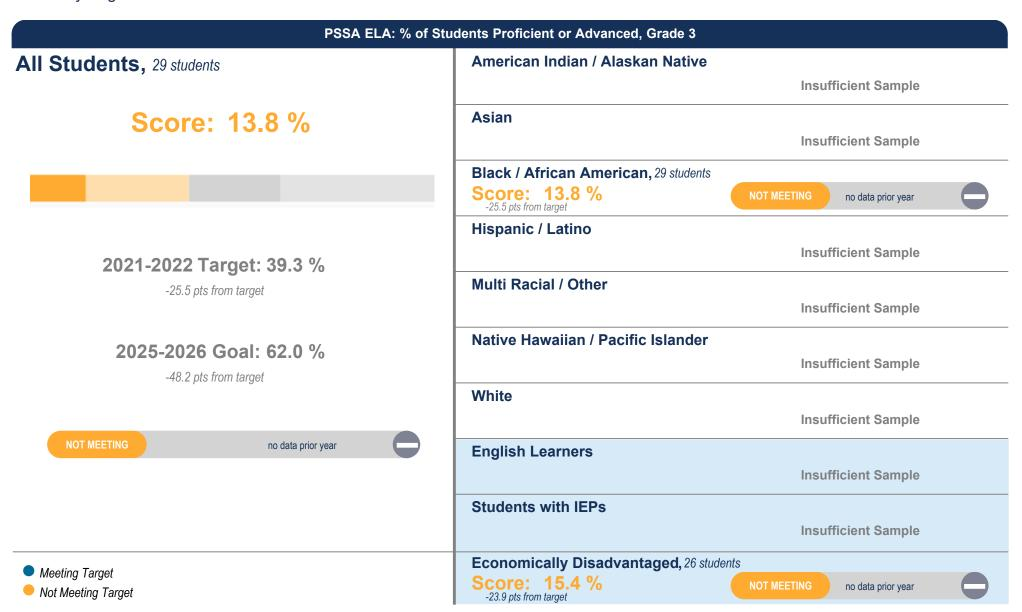


# Reading/ELA: Every Student Reads On or Above Grade Level

Goal 2 - Reading Grade 3

School Code | 1490 School Name | Rudolph Blankenburg School

**Goal 2:** The percentage of 3rd grade students who are proficient on the state ELA assessment will grow from 32.5% in August 2019 to 62.0% by August 2026

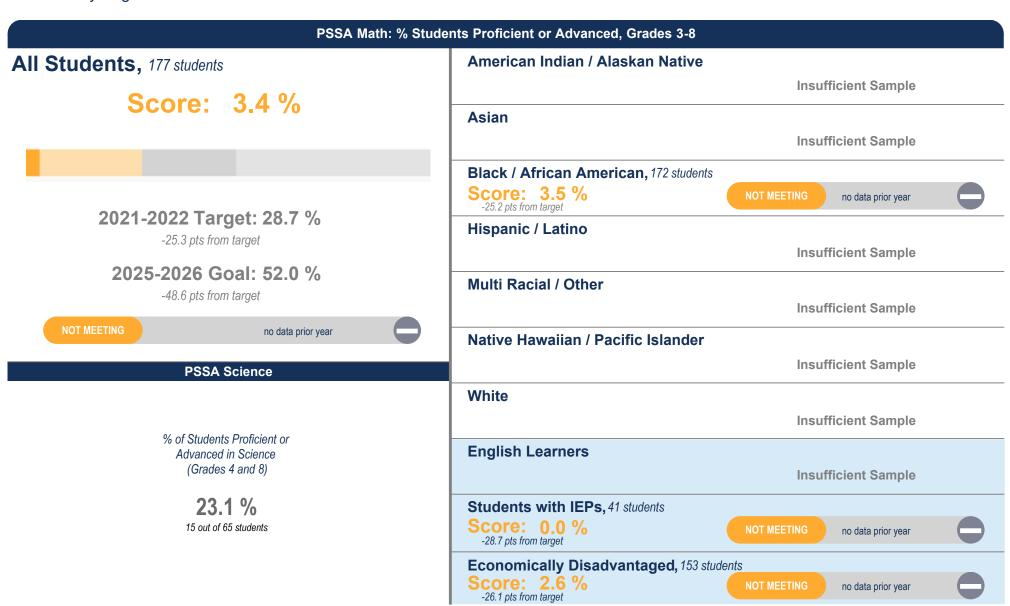


### Math & Science: Every Student Performs On or Above Grade Level

Goal 3 - Math Grades 3-8

School Code | 1490 School Name | Rudolph Blankenburg School

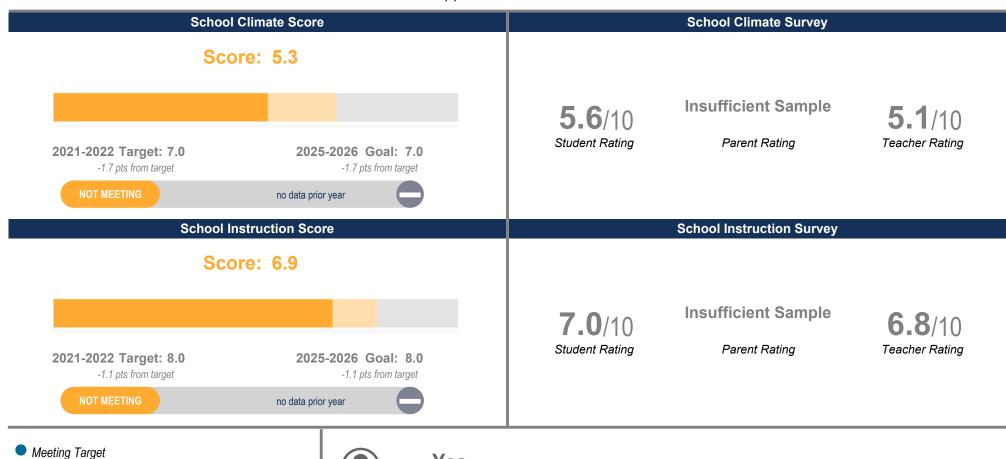
**Goal 3:** The percentage of students in grades 3-8 who are proficient on the state Math assessment will grow from 21.6% in August 2019 to 52.0% by August 2026



**Guardrail 1 - Welcoming and Supportive Schools** 

School Code | 1490 School Name | Rudolph Blankenburg School

Guardrail 1: Every school will be a safe, welcoming and healthy place where our students, staff and community want to be and learn each day. This means that our schools will be: 1) environmentally safe and clean; and 2) spaces with inclusive climates that provide students with access to robust social, emotional, and mental health supports.



Not Meeting Target



Yes

School Has at Least 2 Behavioral/Mental Health Support FTEs per 500 Students

**Guardrail 1 - Welcoming and Supportive Schools** 

School Code | 1490 School Name | Rudolph Blankenburg School

**Guardrail 1:** Every school will be a safe, welcoming and healthy place where our students, staff and community want to be and learn each day. This means that our schools will be: 1) environmentally safe and clean; and 2) spaces with inclusive climates that provide students with access to robust social, emotional, and mental health supports.

% of Students Attending at L	east 95% of Instructional Days	% of Students Atte	% of Students Attending		
Students: 390 Students		Greater Than 95% of Instructional Days	20.0 %		
Score	e: 20.0 %	90-95% of Instructional Days	23.3 %		
		85-90% of Instructional Days	17.4 %		
<b>2021-2022 Target: 52.9 %</b> -32.9 pts from target	<b>2025-2026 Goal: 60.0 %</b> -40.0 pts from target	80-85% of Instructional Days	13.6 %		
NOT MEETING	no data prior year	Less than 80% of Instructional Days	25.6 %		
% of Students Attending at Least 90% of Instructional Days		Additional Metrics			
Score: 43.3 %		61.8% % of Teachers Attending at Least 95% of Work Days (Cumulative)	<b>74.2%</b> Teacher Annual Retention		
2021-2022 Target: 82.3 % -39.0 pts from target  NOT MEETING	2025-2026 Goal: 94.0 % -50.7 pts from target	83.3% % of Teachers Receiving a Proficient MMS Rating	16.7% % of Teachers Receiving a Distinguished MMS Rating		



Guardrail 2 - Enriching and Well-rounded School Experiences

Guardrail 3 - Partnering with Parents / Family Members

School Code | 1490 School Name | Rudolph Blankenburg School

**Guardrail 2:** Every student will have a well-rounded education with co-curricular opportunities, including arts and athletics, integrated into the school experience.

**Guardrail 3:** Every parent and guardian will be welcomed and encouraged to be partners in their child's school community.

% of Students Participating in Visual / Performing Arts **School Relationship Score** % of Students Participating in Visual / Performing Arts **Insufficient Sample** 98.5 % 255 out of 259 students **Additional Metrics** Yes School Has a SAC/Parent Advisory Group No School Has a SAC/Parent Advisory Group That Meets Regularly 3 Meeting Target Number of SAC/Parent Advisory Group Not Meeting Target Meetings

**Guardrail 4 - Addressing Racist Practices** 

School Code | 1490 School Name | Rudolph Blankenburg School

Guardrail 4: Our students' potential will not be limited by practices that perpetuate systemic racism and hinder student achievement.

	Suspens	ion Disproporti	onality	% of Students Receiving Zero Out-of-School Suspensions			
	% of Enrollment (Total Enrollment)		% of Suspensions Given to Each Subgroup	All Students: 390 Students			
All Students		(329)					
American Indian / Alaskan Native	0.0 %	(0)	0.0 %	88.2 %			
Asian	0.3 %	(1)	0.0 %				
Black / African American	92.1 %	(303)	96.8 %	<b>2021-2022 Target</b> -6.8 pts from targ		25-2026 Goal: 95.0 % -6.8 pts from target	
Hispanic / Latino	5.2 %	(17)	0.0 %	NOT MEETING	no (	data prior year	
Multi Racial / Other	2.4 %	(8)	3.2 %		100	add prior your	
Native Hawaiian / Pacific Islander	0.0 %	(0)	0.0 %	% of Students Qu	ualified to Attend Crite	ria-Based High Schools	
White	0.0 %	(0)	0.0 %	_ All Students	Black / African American	Hispanic / Latino	
English Learners	1.5 %	(5)	0.0 %	73.2 %	69.4 %	Insufficient Sample	
Students with IEPs	24.3 %	(80)	43.5 %				
Economically Disadvantaged	86.6 %	(285)	93.5 %	<ul><li>Meeting Target</li><li>Not Meeting Target</li></ul>			